

Washington State Summary South Kitsap School District



2689 HOOVER AVE SE PORT ORCHARD, WA 98366-3013



360.874.7000

Enrollment*

9,824



3%

English Learners 39%

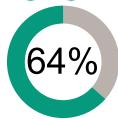
Low Income

Student Performance*

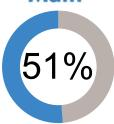
How are we doing getting students to their learning goals?



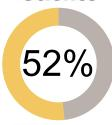
English Language Arts



Math



Science



Met grade level standards on state administered tests

How engaged are our students?



58%



26%



24%

9th Graders on Track to Graduate

Have High English Language Arts Growth Have High Math Growth

About Our Teachers and Classrooms



660

54%

13.6

Number of Teachers

Have Master's Degree or Higher Average Years Experience



14.9

Number of Students per Teacher

Finances

How much money do we spend on each student?

\$10,277



Staff Salary & Benefits

\$2,155

Non-Personnel Costs

All information is for the 2017-18 school year, unless marked with an * to indicate 2018-19. To see more from the Washington State Report Card, visit WashingtonStateReportCard.OSPI.k12.wa.us/ReportCard/ViewSchoolOrDistrict/100244

If you have questions or comments, contact ReportCardRedesign@k12.wa.us

